



Available online at www.sciencedirect.com

ScienceDirect



Procedia Chemistry 10 (2014) 337 - 342

XV International Scientific Conference "Chemistry and Chemical Engineering in XXI century" dedicated to Professor L.P. Kulyov

Crude oil distillation with superheated water steam: parametrical sensitivity and optimization

M.A. Samborskaya^a, V.P. Gusev^{a,b}, I.A. Gryaznova^{b*}, N.S. Vdovushkina^a, A.V. Volf^{a*}

^a National Research Tomsk Polytechnic University, Lenin Avenue, 30, Tomsk, 634050, Russia
^b OOO HC «KEM-OIL GROUP», OOO NPC "Noosfera", Nakhimova street, 13/1, Tomsk, 634034, Russia

Abstract

Stability of crude oil distillation units was analyzed with mathematical models developed using Aspen Hysys. Parametrical sensitivities of light fractions yields, heat duties and steam load of column trays to perturbations of superheated steam flow rate were estimated. Objective function based on the light products yields and energy consumption for distillation was formed. The maxima of the objective function were calculated depending on operational parameters and flow rate of water steam.

© 2014 The Authors. Published by Elsevier B.V. This is an open access article under the CC BY-NC-ND license (http://creativecommons.org/licenses/by-nc-nd/3.0/).

Peer-review under responsibility of Tomsk Polytechnic University

Keywords: Crude oil distillation unit; superheated water steam; parametrical sensitivity; optimization; objective function.

1. Introduction

Industrial separation units are by far the most dominating energy consumers. Energy consumption of the separation trains takes up to 80 percent of the process operating costs¹.

The main directions of intensification are enhancing recovery of lighter fractions and reducing energy consumption for fractionation².

Water steam usage in rectification process is an effective and inexpensive way for oil refining efficiency

*Inga A. Gryaznova. Tel.: +7-923-401-4015 *E-mail address*: ingeborga@tpu.ru increase^{3,4}.

Steam injection allows hydrocarbons to evaporate at temperatures lower than their boiling points⁵.

Using of superheated steam or neutral gas prevents decomposition of insufficient heat-resistant compounds because of reducing separation temperature of hydrocarbon mixtures^{6,7}.

Water superheated steam is used to create a vapor steam⁶ below the feed section that is especially useful when it is difficult or impossible to equip column with steam device to provide necessary upward vapor flow in the stripper section⁸.

Furthermore, water steam is explosion-proof and fireproof. It does not require additional heat exchange equipment, the flow rate is simple to control.

However, the use of water steam can cause some adverse effects which depend on the relative amount of water steam and column operating parameters. Negative effects such as increase in vapor load in column, increase in energy consumption for obtaining superheated steam and its later condensation, formation of water–hydrocarbon azeotropes are possible ^{0,10}.

Possible condensation of water in the column should be considered because it can be a reason of operational failures

In order to maximize oil refining efficiency and minimize the negative features of water steam use, stability analysis and optimization are needed at different flow rates and operational parameters of the superheated steam.

Usually such problems are solved by using mathematical models. The paper² presents rigorous simulation and optimization framework of both the distillation columns and the heat exchanger network simultaneously to maximize the efficiency of existing equipment. In the paper¹¹, possible energy savings up to 21% were demonstrated by means of simulation of crude oil separation using PRO/II from Simsci-Essor.

Mechanisms of steam distillation are directly described in several studies 12-16.

Advantage of simulation of steam distillation process with artificial neural network (ANN) was shown in 17-20.

2. Experimental

2.1. Crude oil distillation flowsheets with superheated steam

Mathematical models of two distillation units were developed. These units have one prefractionation column and the atmospheric distillation column with superheated water steam supply. One of them has partially integrated flows (fig. 1).

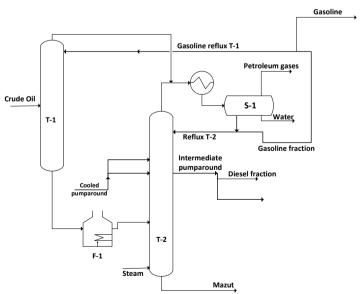


Fig. 1. Flowsheet of distillation unit with partially integrated flows Apparatus: T-1 – prefractionation column; T-2 – atmospheric column; F-1 – furnace; S-1 – separator

2.2. Possible negative effects of superheated steam supply

Instability of systems with heating steam supply can be caused by:

- Water hydrocarbon azeotropes formation,
- Possible water condensation in the column,
- Superheated water steam flow rate fluctuations,
- Steam load fluctuation on the trays of the column.

The conditions of azeotropic mixtures formation were theoretically investigated in the distillation column.

Preliminary calculations showed that conditions of azeotropic formation and water condensation are excluded under water steam supply up to 3 wt.% (of crude oil).

2.3. Estimation of parametrical sensitivity

Impact of superheated water steam flow rate fluctuations and vapor load fluctuations on the unit stability was estimated by parametrical sensitivity analysis.

Appropriate stability analysis algorithm with mathematical models was proposed in²¹.

In this paper the same algorithm was used with the crude oil units simulated in Aspen Hysys.

Superheated steam flow rate at the bottom of the atmospheric column was adopted as perturbing parameter.

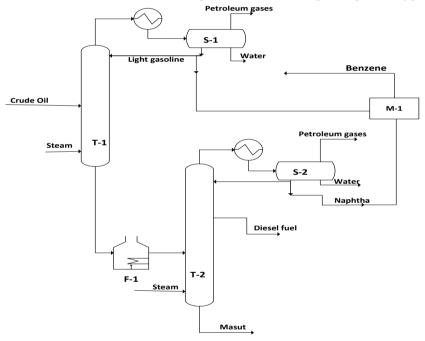


Fig. 2. Flowsheet of distillation unit without integrated flows Apparatus: T-1 – prefractionation column; T-2 – atmospheric column; F-1 – furnace; S-1, S-2 – separators, M-1 - flow mixer

This parameter was varied from 0.8 to 2.0 wt. %.

The yield of diesel fraction, total yield of gasoline fractions, heat duty on the condenser of the main column, vapor column load were accepted as the target parameters.

The largest parametrical sensitivity coefficient was obtained for the flowsheet with partially integrated flows (steam flow rate 1.2 wt. % of crude oil), it was sensitivity coefficient of the condenser heat duty. In general, this scheme has higher sensitivity to steam flow rate perturbation, which requires more accurate control.

The extreme behavior of the parametrical sensitivity coefficients to small perturbation of steam flow rates was

observed for both distillation units. However, small values of these coefficients ensure stable unit operation under these perturbations.

2.4. Optimization

Optimization criterion (objective function) based on the product yield and energy consumption for steam production and condensation was formed as a function of parameters and steam flow rate with restrictions on the products quality.

$$U = \frac{\sum \Delta(G_{gasoline} + G_{diesel})}{\sum \Delta Q} = f(G_{SWS}, T_{SWS}, P_{SWS}) \rightarrow \max(1)$$

 $T_{EBP} \ (gasoline) \leq 150 \text{ - } 155^{\circ}\text{C}, \ T_{95 \ vol.\%.} \ (diesel) \leq 360 \text{ - } 370^{\circ}\text{C},$

where U – objective function, $\sum \Delta(G_{gasoline} + G_{diesel})$ - increase of summary gasoline and diesel fractions yield,

 $\sum\!\Delta\!Q$ - total energy consumption, $\,G_{\rm SWS}\,-\,$ superheated water steam flow rate, kg/h,

 T_{SWS} – steam temperature, °C, P_{SWS} – steam pressure, kPa.

Temperature and flow rate were adopted as the main parameters because there are no possibilities for steam pressure variation.

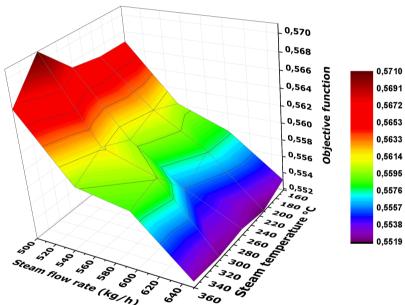


Fig. 3. Objective function versus temperature and flow rate of superheated steam for the distillation unit with partially integrated flows

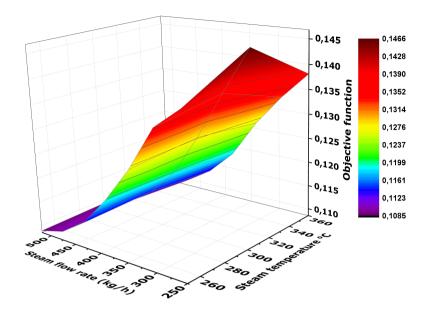


Fig. 4. Objective function versus temperature and flow rate of superheated steam for the distillation unit without integrated flows

Extremes (maxima) of the objective function corresponding to the optimal parameters of the heating steam are shown in Fig. 3, 4.

For the unit with partially integrated flows (fig.1, 3):

- Temperature of the superheated steam is 310°C,
- Steam flow rate for the atmospheric column bottom is 1.2 wt. % (of crude oil).

For the unit without integrated flows (fig. 2, 4):

- Temperature of the superheated steam is 310°C.
- Steam flow rate for the atmospheric column bottom is 1.4 wt. % (of crude oil).

Steam pressure is 420 kPa in both cases.

3. Conclusion

The main advantages and disadvantages of water steam usage in crude oil separation were considered.

Stability analysis detected low parametrical sensitivity to perturbations of superheated water steam flow rate both for the unit with partially integrated flows and for the unit without integration.

Objective function was proposed, and procedure was optimized, optimal operational parameters of superheated steam were obtained for both units.

References

- 1. Soave G., Feliu J.A. Saving Energy in Distillation Towers by Feed Splitting. Applied Thermal Engineering. 2002; 22: 889–896.
- Mamdouh Gadalla, Dina Kamel, Fatma Ashour, Hemdan Nour El din. A New Optimisation Based Retrofit Approach for Revamping an Egyptian Crude Oil Distillation Unit. Energy Procedia. 2013; 36: 454 – 464.
- 3. Xingang LI, Canwei LIN, Lei WANG, Hong LI. Exergy analysis of multi-stage crude distillation units. *Front. Chem. Sci. Eng.* 2013; 7: 4, p. 437–446.
- Beychok M.R. The Design of Sour Water Strippers, Individual Paper 61, Proceedings of Seventh World Petroleum Congress, Mexico City, April 1967.
- Vafaei M.T., Eslamloueyan R., Ayatollahi Sh. Simulation of steam distillation process using neural networks. Chemical Engineering Research and Design. 2009; 87: 997–1002.
- Qingli Qian, Hongxing Wang, Peng Bai, Guoqing Yuan. Effects of water on steam rectification in a packed column. Chemical Engineering Research and Design. 2011; 89: 2560–2565.
- 7. Martin's Physical Pharmacy & Pharmaceutical sciences, fifth edition, ISBN 0-7817-6426-2, Lippincott williams & wilkins.

- 8. Pat. 2394064 Russian Federation. Author: Nasibullin R.I.; 10.07.2010.
- 9. Pat. 2125077 Russian Federation, Authors: Nizhegorodtsev V.I., Nizhegorodtseva S.V., Nizhegorodtseva T.V., 20.01.1999.
- 10. Levinter M.E., Akhmetov S.A. Deep petroleum refining. M.: Khimiya. 1992; 224 p.
- 11. Tahar Benali, Daniel Tondeur, Jean Noël Jaubert. An improved crude oil atmospheric distillation process for energy integration: Part II: New approach for energy saving by use of residual heat. *Applied Thermal Engineering*. 2012; 40: 132 144.
- 12. Prats M. Thermal Recovery, SPE Monograph Series. Richardson, TX, Society of Petroleum Engineers. 1986; 7.
- 13. Farouq Ali, S.M. Heavy oil-evermore mobile. J Pet Sci Eng. 2003; 37: 5–9.
- Nabipour M., Escrochi M., Ayatollahi S., Boukadi F., Wadhahi M., Maamari R., Bemani A. Laboratory investigation of thermallyassisted gas-oil gravity drainage for secondary and tertiary oil recovery in fractured models. J Pet Sci Eng. 2007; 55: 74–82.
- Willman B.T., Valleroy V.V., Runberg G.W., Cornelius A.J., Powers L.W. Laboratory studies of oil recovery by steam injection. J Pet Tech. 1961; 222: 681–690.
- Wu C.H. A critical review of steam flood mechanisms, In 47th Annu. Calif. Reg. Meeting of the Soc of Pet Eng Bakersfield, CA. 1977.
- 17. Bulsari A.B. Neural Networks for Chemical Engineers. Elsevier Science, Inc, New York, USA, section two. 1995.
- 18. Hagan M.T., Demuth H.B., Beale M. Neural Network Design. PWS Publishing Co, Boston. 1997.
- 19. Xiaolong C., Guangming C., Changsheng L., Xiaohong H. Vapor-liquid equilibrium of difluoromethane + 1,1,1,2-tetrafluoroethane
- 20. Takagi T., Sakura T., Tsuji T., Hongo M. Bubble point pressure for binary mixtures of difluoromethane with pentafluoroethane and 1,1,1,2-tetrafluoroethane. Fluid Phase Equilib, 1999; 162: 171–179.
- 21. Samborskaya M.A., Volf A.V., Kravtsov A.V., Pavlik V.V. Parametrical sensitivity analysis of crude oil distillation unit. Fundamental research (Fundamentalnyye issledovaniya). 2012; 6: 2, p. 465-470.